

TREASURER OF THE PROVINCE OF ONTARIO,


DELIVERED ON THE 11th APRIL, 1893

IN THE

## LEGISLATIVE ASSEMBLY OF ONTARIO,

ON MOVING THE HOUSE INTO COMMITTEE OF SUPPLY.

TORONTO PRINTED BY WARWICK & SONS, 68 AND 70 FRONT STREET WEST. 1893.



# SPEECH

OF THE

# HON. R. HARCOURT,

TREASURER OF THE PROVINCE OF ONTARIO,

DELIVERED ON THE 11th APRIL, 1893


IN THE

## LEGISLATIVE ASSEMBLY OF ONTARIO,

ON MOVING THE HOUSE INTO COMMITTEE OF SUPPLY.

327323 36

TORONTO: PRINTED BY WARWICK & SONS, 68 AND 70 FRONT STREET WEST. 1893.



### FINANCIAL STATEMENT

OF

## HON. R. HARCOURT.

LEGISLATIVE ASSEMBLY,

TORONTO, 11th April, 1893.

HON. R. HARCOURT spoke as follows :--

Mr. Speaker :--

The year 1892, like so many of the preceding years, reveals nothing very surprising or unusual touching the finances of the Province of Ontario.

A careful examination of the record will disclose the same zealous regard for strictest economy in every department of the public service, and the same liberal measure of assistance to every deserving public object which have always been the chief characteristics of the financial administration of the government of Sir Oliver Mowat during his long tenure of office.

The past year's record, like those before it, will further disclose the highly satisfactory condition of the finances of the Province, and the closer the scrutiny the more apparent will be the evidences of a state of affairs eminently calculated to inspire, in the highest degree, hope and confidence.

Viewed absolutely and without the slightest reference to other provinces or countries, our financial condition is singularly strong and healthy. Viewed relatively, comparing our position with that of many other countries, which, in the matter of incurring enormous obligations and heaping up serious burdens of debt, have treated prosperity as a pack-horse ever ready to be loaded, we may well regard it with great pride and thankfulness. I expect, Mr. Speaker, in the somewhat brief explanation I am about to give of our finances, to be able to fully justify my hopeful view of their condition.

As on former occasions, avoiding the harsh tone of mere party controversy, I will attempt as best I can, fully to explain such matters as we all consider to be of first importance, and with this view I have placed in the hands of honourable members printed tabulated statements which will, I hope, tend to facilitate enquiry and discussion. I do this, remembering that however we may differ as to this or that matter of public policy, we all have a common aim in earnestly striving to preserve our present strong financial position, and a common desire as well to promote and secure, in every way possible, the highest public good.

As heretofore, I will, having first reviewed the receipts and expenditures of last year, comment briefly upon our present assets and liabilities, and in closing, furnish to the House our estimate in outline of the receipts and expenditures of the present year.

RECEIPTS, 1892.

SUBSIDY	\$1,116,872 80		
SPECIFIC GRANT			
		\$1,196,872 80	0
INTEREST ON CAPITAL HELD, AND DEBTS DUE BY THE			
DOMINION TO ONTARIO	300,000 00		
INTEREST ON INVESTMENTS	36,739 31		
		336,739 3	1
CROWN LANDS DEPARTMENT :			
Crown Lands	32,159 38		
Railway Lands	1,627 92		
· Clergy Lands			
Common School Lands			
Grammar School Lands	1,117 20		
Rent re Lands	18,700 75		
Woods and Forests	2,174,591 38		
Board of Surveyors	133 50		
Cullers' Fees	716 25		
Casual Fees	542 72		
Refunds	7,232 64		
		2,252,972 2	27
ALGOMA TAXES		4,172 5	5
LAW STAMPS		91,617 5	<i>i</i> 6
LICENSES		294,757 9	98
EDUCATION DEPARTMENT		47,949 6	58

PUBLIC INSTITUTIONS REVENUE :-

1. 1. 1.

Toronto Lunatic Asylum	\$37,887 65
London "	16,941 87
Hamilton "	14,946 06
Kingston "	4,264 31
Orillia "	2,955 52
Reformatory for Females	2,484 99
" Boys	717 50
Central Prison	56,033 54
Deaf and Dumb Institute	75 00
Institution for the Blind	100 00
CASUAL REVENUE : Provincial Secretary's Department Provincial Registrar's Branch	11,207 50 175 50
Registrar-General's Branch	135 00
Fines, etc Surrogate Court Fees	$1,779 04 \\ 3,937 10$
Division " "	8,666 19
Insurance Companies' Fees	825 00
" Assessments	2,769 01
" Corporations' Act	12,996 84
Land Titles Office	1,092 41
Offices of Local Masters	1,151 00
Official Gazette	7 191 30

\$136,406 44

Official Gazette	7,191 30		
Private Bills	5,755 12		
Statutes	2,394 81		
Consolidated Rules of Practice	. 4 50		
Succession Act	758 53		
Removal of Patients	5,260 30		
Shooting Licenses	1,375 25		
Fishing Licenses	484 00		
Refunds	180 33		
Incidentals	2,118 30		
		70,257	03
TORONTO LUNATIC ASYLUM. Sale of Lands		2,266	
MERGER REFORMATORY-CAPITAL ACCOUNT. Refunds re			
MIMICO FARM " "	and the second s	1,644	
BLIND INSTITUTION		694	
DRAINAGE WORKS ASSESSMENTS.		Contractor	
		12,910	
NEW PARLIAMENT BUILDINGS FUND	*****	6,472	81
		QA 457 470	97
DRAINAGE DEDENSTREE	and the second	\$4,457,478	
DRAINAGE DEBENTURES		39,682	
TILE		5,755	
SALE OF ANNUITIES	••••	160,006	21
		\$4,662,921	57

Our first two items of receipts, namely, the Dominion subsidy and specific grant, remain unchanged from year to year. The next item of \$300,000, representing Interest on capital held and debts due by the Dominion to Ontario, has remained unchanged since 1890. These three items we receive in half-yearly payments.

Our receipts under the head of Interest on investments is less than that of last year by \$4,800.

We received, of course, as much interest as we did other years on our drainage debentures and our Dominion bonds, viz., about \$29,000.

The decrease is due to the fact that our bank deposits from month to month were less than those of 1891.

We expect to receive this year under this head a larger sum than we have received for several years past, since our interest-bearing credit balances at the banks will, from month to month, be larger than heretofore.

#### TIMBER SALES.

Our total receipts from the Crown Lands Department last year amounted to \$2,252,972, the largest sum ever received in any one year by the Province from this source. The largest previous receipt was \$1,437,372, being that of the year 1873.

The largest item of this extraordinarily large receipt is, as usual, that of woods and forests, and it reached its unprecedented proportions because of our timber sale of October last.

I will be permitted, if not expected, to devote a few minutes to so important an item.

Since Confederation we have had eleven timber sales. During the term of the Sandfield-Macdonald Government there were four, one each year of the term.

The average price per mile realized at these four sales was \$380, the total mileage sold being 635, and the highest price paid per mile being \$640.

There was one sale in 1872, while Mr. Blake was Premier, the mileage sold being 5,031, the average price paid per mile being \$118, and the highest price per mile \$1,000.

During the twenty years' Premiership of the Attorney General there have been six sales, the total mileage sold being 4,234, the average price per mile being \$1,412, and the highest price per mile \$17,500. While all the sales of the Mowat Government have been very successful, this last one has been pre-eminently successful. Even the very high expectations of the Commissioner of Orown Lands were much more than realized.

The mileage sold was 633, the total price realized \$2,315,000, the average price per mile \$3,657 and the highest price per mile \$17,500. The best average price per mile theretofore obtained was \$2,859, and the highest price per mile ever paid before was \$6,300. The average price per mile at the last sale exceeded the best previous average by \$798. When we remember, Sir, that these immense prices were paid merely as a bonus for a yearly license to cut the timber and that the purchasers, in addition thereto, will continue for several years to pay large sums by way of dues and ground rent, the real magnitude of the transaction can be best appreciated. The Government dues per thousand feet, board measure, remained at 75c., and the ground rent at \$2 per mile from 1869 to 1885, inclusive. In 1887 the dues were increased to \$1 and the ground rent to \$3. In 1891 the dues were increased to \$1.25 and the ground rent remained at \$3. The Commissioner is to be congratulated on the unprecedented success of his last sale. The results prove conclusively that the time selected was most opportune, and its signal success fully vindicates in every way the

wise policy of his department. The demand for lumber at the time was unusually brisk, the export duty had been taken off, the import duty was small, and large sums of money at low rates of interest were readily available for any promising investment.

#### EXTINCTION OF THE FORESTS.

It will be earnestly argued, doubtless, by some hon. gentleman opposite that the extinction of our pine forests is near at hand and a very gloomy picture of remotely possible consequences will be presented to us. Precisely similar statements have been made at intervals for many years past, and yet the dread predictions seem to be as far from fulfilment as ever. It is a somewhat singular thing that men who constantly, in season and out of season, boast of their optimism and who take a cheerful view as to most subjects, the finances of the Dominion and its rapidly increasing debt and expenditures included, should become alarmists when discussing the question of our finances or of our forest wealth. We are at once reminded that in 1866 a book written in Eng-

land by a Mr. Jevons created such a sensation as to almost startle the whole community. In his book, and he had, as usual, high scientific authority to support him, he prophesied that in a short time the whole available supply of coal in England would cease, that with it her manufacturing supremacy would depart, that capital and labor would leave the country and that all the burden of the national debt would become charged against the land. The absurd exaggeration of this gloomy picture was soon afterwards universally admitted, even by the alarmists themselves. England's commercial supremacy never solely depended upon her cheap coal, and the day of its exhaustion is yet far distant. Equally gloomy views have been advanced these many years concerning the timber areas of the United States, and while it may be true that the Michigan forests are noticeably failing, it is equally true that so far as this generation is concerned, at any rate, the timber supply of Wisconsin and Minnesota, not to speak of that of various other parts of the United States, will prove inexhaustible. Some allowance must be made for the growth of the timber, which, while it is slow, is, as all experts testify, a very important factor in any reasonable estimate of forest productiveness.

We are compelled to place timber areas under license from time to

time as the settlement of this country demands, and also—and this is a very important consideration—in anticipation of railway construction.

A single forest fire in a few days would prove more destructive than all our lumber camps combined through an entire season. If portions of our timber territory had not been from time to time placed under license, in all human probability large and very valuable areas of it would have been long since wholly destroyed by fire. The Orown Lands Department is very energetic and vigilant in its precautions and measures against fire, and the limit-holders and the lumbermen having a common interest in order to guard their own property, render great assistance in securing the best means of protection. Even now two rival railways are locating their lines westward from the Ottawa through a portion of the territory placed under license last October.

#### MANUFACTURE OF LOGS.

Some there are who, while they rejoice in the high prices realized at the sale, complain that the Commissioner should have made it a condition that the logs should be manufactured into lumber in this

Province, and not exported. In the discussion of this question, the following, amongst other considerations, are, I think, important. Even if the logs were exported the cost of taking them out and driving them to the mouth of the stream's and rivers would represent nearly, perhaps fully, 85 per cent. of the total cost of the lumber if the logs were manufactured within the Province. So that about one-half of the total cost of the lumber must in any event, with restriction as to manufacture or without it, be spent as wages for labor within the Province. Further, the fact that 551 miles out of the 633 miles sold at the last sale passed into the hands of Oanadian manufacturers furnishes us with a strong guarantee that most of the timber on these berths in any event will be manafactured within the Province, and therefore renders restriction unnecessary. The great bulk of our lumber must find a market in other countries. Only the higher grades will stand the cost of ocean transportation, and this trade is very limited. The surplus of the better grades, and all the coarser grades, the relative proportion of which is increasing every year, must, outside of mere local requirements, find a market in the United States. Restriction as to manufacture would probably lead to a re-imposition of the old import duty of \$2 per thousand on lumber. This import duty would tend to prevent our manufacturers from supplying the United States market with a large quantity of coarse lumber which now finds its way there at remunerative prices. In this way a serious injury to the trade would arise, which would outweigh ten times over any good which could result from a restriction upon the manufacture of our logs. The lumber business can only prosper when the entire product, the coarser as well as the better grades, can find a ready market. To limit the market is to shut down the mills, and thus injure the thousands who under favorable conditions find ready employment in them. Other considerations might be urged, but the main consideration, I submit, Mr. Speaker, is this, that in the general interest, in the interest of the whole community, it was the plain duty and the first consideration of the Commissioner to secure as best he could keenest competition and consequently highest prices.

#### AMOUNT OF BONUSES.

The total amount received as bonuses from the six timber sales of the Mowat Government during the past twenty years is \$5,095,102. The same government during the same period of time has given grants in aid of railways to the amount of \$5,433,284; grants for educational purposes, such as public, separate and high schools, amounting to \$10,950,000 ; grants to defray the maintenance of our public institutions, aggregating \$11,277,209, not to speak of other similar large appropriations, each of them materially lightening the burden of the municipalities. To so great an extent have we been year by year doing what may be well considered as purely municipal work. More than one of the other Provinces have so regarded it in practice. The yearly revenue from our Crown Lands, woods and forests, always large, though fluctuating not a little from time to time, responding very accurately as it does to the condition of the lumber trade, has enabled us to add liberally year by year to our large grants to education, agriculture, asylums, hospitals and charities, etc., as well as to aid railway construction, and thus afford a great measure of relief to the local municipalities of Province. It has been both prudent and necessary occasionally to draw on our timber resources, devoting the proceeds to maintain and increase the grants referred to, and at the same time avert the serious risks of forest destruction by fire incident to advancing settlement and railway construction. All our limits have been, without any exception, sold at public auction, and, as the prices we have realized testify, the competition has been invariably keen. This, we all contend, is the only justifiable mode of disposing of such valuable assets. Wherever a different practice has prevailed, the public treasury has, as a natural consequence, greatly suffered. For example, in Quebec more than onehalf of the limits sold since Confederation (966 out of a total of 1,723, excluding those sold in 1892), have been disposed of by private sale. The total mileage sold in Quebec has been six times as large as that sold in Ontario. The total amount received by way of bonus in Ontario has been nearly eight times as large as that received in Quebec. A similar contrast strikingly in favor of our management is presented, whether we consider methods or results in connection with sales of land and timber by the Dominion Government. The amount received up to the close of 1892 on account of the sale of October last was \$1,229,483, and the amount outstanding at the same date was \$1,085,516.

Our receipt from Algoma taxes is, it will be noticed, somewhat larger than that of last year, and considerably larger than those of the three previous years. From Law stamps we received \$91,617, and this is our largest receipt from this source during a period of twenty years. In the office at Osgoode Hall alone stamps were sold last year to the amount of \$3,000 more than the previous year.

#### LIQUOR LICENSE REVENUE.

Our receipts from liquor licenses for the financial year have fallen somewhat below my estimate. We expected to receive \$300,000; we did receive \$294,758. The license year 1889-1890 was the first year since 1882 in which all the counties were under license, the Scott Act having been previously repealed in every district where it had been given a trial. Since 1889-1890 our receipts have regularly decreased. In 1890 we received \$312,007, in 1891 we received \$298,184, and in 1892 we received \$294,758. The falling off is due, of course, to the decrease in the number of licenses issued. In 1889-1890 the number of licenses of all kinds issued was 3,560; the following year it was 3,523, and the last license year, 3,424, a reduction of 99 in a single year. We will in all probability receive still less revenue this year, and if the shrinkage in revenue is a sure indication of sound temperance principles, none of us will deplore it. Our local option law has not as yet proved a large factor in diminishing the number of licenses. In 1892 by-laws were submitted in fourteen municipalities, and carried in five of them. Up to the close of last year local option was voted upon in thirty-five municipalities, in twenty-two of which it carried. In fifteen municipalities, however, the Courts have quashed the by-laws, so that its field of operation is as yet very narrow. During the present license year it cuts off only seventeen licenses. There has been a marked reduction in the number of licenses in recent years. For example, while we had in the Province in 1882, 4,163 licenses, we had only 3,414 in 1892-a reduction of 749 licenses in ten years. We compare very favorably with other places in this regard. In the city of Montreal, for instance there are 167 more liquor licenses than in Toronto, Hamilton, Ottawa, London, Kingston, and our six other cities all combined. In our eleven cities there are 207 retail liquor shops, while in Montreal alone there are 470, or more than four times as many according to population. The Province of Quebec received from liquor licenses for their fiscal year ending June 30 last, \$583,135, and for the previous year, \$536,882. In two years their receipts from this

source exceeded ours by \$527,076. They obtained in a single year from liquor licenses in the city of Montreal alone \$5,000 more than we obtained from the whole Province.

#### EDUCATIONAL RECEIPTS.

The receipts of the Education Department amounted to nearly \$48,-000, which is 6,000 in excess of the receipts of last year. These receipts are made up of the most part of fees paid by teachers presenting themselves for examination, and fees paid by pupils at the Normal Model, and Kindergarten Schools at Toronto and Ottawa. In these receipts is included also an item of \$1,313, representing subscriptions for the year, of our superannuated teachers. During the last six years these subscriptions have averaged \$1,461 a year. For the preceding period of six years, namely from 1881 to 1886, inclusive, they averaged nearly ten times as much, or, to be exact, \$14,272 a year. The reasons for this great reduction are briefly as follows :- Sabscriptions to the fund first became compulsory in 1871, and from that year to 1880, inclusive, they averaged \$12,428 a year. The last year for compulsory payments was 1885, and the old subscribers paid up their arrears in 1886. On the other hand, our payments to superannuated teachers have been steadily increasing. We paid in -1892 \$63,750, a larger sum than was ever paid in any previous year. It is very probable that we have nearly, if not fully, reached high water mark, and that these payments will in a few years materially decrease. We have paid to our worn-out teachers-and of course I do not refer to it complain ingly—since 1872 more than \$965,000.

#### PUBLIC INSTITUTIONS.

We received as revenue from our public institutions \$136,406, and this is the largest amount we hav, ever received from them. It is twice as much as we received in 1880, or any preceding year. Nearly \$77,000 came from our five asylums, \$56,000 from the Central Prison, and \$3,000 from our two reformatories. In this item of receipts, the fluctuating factor is the Central Prison. It will be noticed that our estimate of a year ago as to these receipts was singularly accurate.

#### CASUAL REVENUE.

We received in 1892 as casual revenue \$70,257, and under this head we group our receipts from a variety of sources. They do not seem to admit of a more convenient classification. They are constantly grow. ing, last year's receipts being \$16,000 more than those of the previous year. Our estimate fell far short of our actual receipts. They have increased more than 100 per cent in ten years. Of two or three of the items only need I speak at any length. We received in 1892 as fees and assessments through our Insurance Department, \$16,774, being more than four times the amount ordinarily received. Our Insurance Corporations' Act of 1892 accounts for the increase. Prior to the passing of this Act only one class of insurance corporations contributed to our revenue, viz.. insurance companies licensed and inspected by the Province. The contributions of this class of companies, consisting of fees and an annual assessment based on the sums they had at risk, were not affected by the Act of last session. The Insurance Corporations' Act of 1892 gave us three new classes of contributories :---

(1) Insurance companies licensed and inspected by the Dominion Government.

(2) Friendly societies.

(3) Agents of life and accident insurance companies.

Our receipts under this Act of 1892, consisting of application fees, certificate fees and agents' fees, amounted to nearly \$13,000.

#### SUCCESSION DUTIES.

The receipt of \$758 as succession duties calls for more than ordinary notice. This is the first fruit of our legislation of last session. It is a new and interesting item, and inasmuch as it will from year attain to greater and still greater proportions, I will be allowed to repeat some of the observations I made when the Act which provides for these duties was being discussed in the House.

It will be remembered that the preamble of our Act recited that the Province expends very large sums annually for asylums for the insane and idiots, and for institutions for the blind and for deaf mutes, and towards the support of hospitals and charities, and declared it to be expedient to provide a fund for defraying part of the said expenditure by a succession duty on certain estates. Our contributions to asylums and charities had been noticeably generous, and the demand upon the Treasury for these purposes was yearly increasing. The buildings which formerly sufficed to accommodate these afflicted classes became crowded, and it was absolutely necessary, therefore, to incur a very large capital expenditure in erecting a series of new buildings in different localities, and in otherwise providing the requisite increased accommodation. There had been no divergence of opinion in this House as to the necessity or wisdom or justification of such expenditure. This wealthy Province, it was felt, could not afford to turn a deaf ear to the cry of the distressed within its borders, or neglect in any way the afflicted in its midst. While we may regret that these expenditures have increased and are increasing; we cannot say that they ought to be diminished. We rather rejoice to know that we have been able to do so much to further a well-known, tried and proved means of benefiting mankind. At the same time we do not forget that we should always strive to mould our charitable work into as exact and intelligent and valuable a form as possible. No one in this House, no thoughtful, influential man outside of it, no newspaper in this Province, had either questioned these expenditures or called for their curtailment. As to this one subject, at any rate, party lines had been well-nigh completely effaced. To such proportions had these grants grown that to support the institutions referred to required a yearly expenditure of nearly \$900,000, a sum much in excess of our grants to civil government, legislation and administration of justice all combined. We were actually expending \$9 out of every \$11 of our Dominion subsidy for this one purpose. In fact during 1891 we spent for public institutions" maintenance, hospitals and charities and County Houses of Refuge, \$988,000, or nearly \$10 out of every \$11 of our Dominion subsidy And we were doing this at a time when our revenue was in a sense stationary, circumscribed and inelastic, and the growth of the Province in a dozen different directions called here and there for increased expenditures. We had always been careful to economize whenever and wherever possible. There had never been either sign of waste or indication of extravagance. The subsidy we receive fron the Dominion Government has remained at the same figure since Confederation. The founders of Confederation in fixing the amount, considered our population at the time, our requirements in the matter of local expenditures as well as the revenues which the Dominion at that date would receive. The same considerations, if we were to urge them, would entitle us to a largely increased sudsidy now. The population of Ontario has increased 718,230 since Confederation, and this involves a greatly increased and unavoidable local expenditure. During the same time the Dominion revenues have trebled and we get no share of the increase.

#### REVENUE PROBLEMS.

Ordinarily speaking, the revenues of a country do not grow in proportion to its population. We had therefore this problem to solve. We were expected to make from time to time new grants and to increase existing grants on a circumscribed and stationary revenue. There was no middle course, and we felt, therefore, fully justified in resorting to succession duties as a new and fair source of revenue. The whole subject of succession duties had received but little, I may say no attention, in this Province. It was, however, well understood in England, and in some of the most important and advanced of the United States and elsewhere. The abstract fairness of such duties had never been questioned. What is called "collateral succession," or the succession to property by indirect or remote heirs, had always been regarded as a fair subject for taxation. Indeed, learned jurists, able writers and sound political economists, in their advocacy of it, had urged more and more during recent years that it should be taken advantage of to a much greater extent than heretofore, and the reasons they urged were convincing and satisfactory. And where the scale of exaction is extremely moderate, as is the case under our law, no one would pretend that we were removing or diminishing in any appreciable degree inducements either to acquire property or to amass it. No one has ever disputed that the State has strong claims to intervene in certain cases. Through its varied machinery of government it preserves peace, enforces justice, and contributes in one hundred different ways to the production of wealth. And to the extent of these services it is a partner with every toiler in the community. The payment of these succession duties is a partial payment for these services. Our fellow-workers in the community in which we live, the country under whose care and protection we have prospered, the institutions, religious or educational, in which we have been trained and which command our respect and admiration, these surely have as

strong claims on us and on our property as collateral relations of the third or fourth degree, who may have always lived in a foreign land, with whom we have absolutely nothing in common, or whom perhaps we have never seen. The experience of other countries in the matter of succession duties encourages us to expect good results.

INHERITANCE ACTS IN ENGLAND.

In England the first Act levying these duties was passed in 1790, more than a hundred years ago, the amount of duty it imposed varying with the degree of relationship. The Act of 1790 was limited to collateral relations, but an Act passed in 1804 imposed 1 per cent. on successions to children and parents. The whole question was fully discussed in England in 1853, in which year all successions, landed property included, become liable to duty. For thirty-five years, namely, down to 1888, the scale of duties remained unchanged, the lineal issue or ancestor paying 1 per cent., the brother or sister or their descendants, 2 per cent., uncles and aunts and their descendants 3 per cent., and others still more remotely connected 10 per cent. The Act of 1888 made some slight increases in this scale of duties. It is a very noticeable and instructive fact that during the last fifty years in England the one point particularly discussed in connection with this subject, was the equitable distribution of these duties, the fairness of the scale of duties. That such duties could be reasonably and fairly imposed on successions to property in certain cases, on certain transfers of property, seems never to have been questioned or seriously argued. Although the economic conditions prevailing in England vary widely in many respects from those obtaining in a new country like ours, still the general principles underlying the whole question of succession duties remain the same and are applicable to both countries alike. The prevailing conditions in the important states of Pennsylvania and New York are in many regards precisely the same as our own, and some comment on their legislation on this subject will therefore be appropriate. In the state of Pennsylvania collateral inheritances have been subject to duties for sixty-six years, the original Act having been passed as long ago as 1826, and all estates real and personal, which exceed \$250 in value are liable to them. The rate of duty is 5 per cent., and the father or mother, husband, wife, children and lineal descendants are exempt. Brothers and

sisters are not exempt. The receipts in Pennsylvania have been very large, and they are constantly increasing. For the last six years they have been as follows :---

1886\$662,085
1887
1888
1889
1890 670,088
1891

or an average of \$902,721 turned into the State Treasury for general purposes. For the eleven months of the fiscal year ending October 31st 1892, the amount received was \$1,069,558.37.

The Act now in force in the State of New York amending previous Acts was passed last year, and under it all transfers of property, real or personal, of the value of \$500 or over, whether under a will or in cases of intestacy, are subject to a duty of 5 per cent. In addition to those exempt under the Pennsylvania law, brothers and sisters are also exempt under the law in New York, with this important difference, that in New York State none of the exemptions apply to the transfers of personal property of the value of \$10,000 or more, these transfers being subject to a duty of 1 per cent. In Pennsylvania the exemptions apply to personal as well as to real property. The receipts in New York have been increasing by leaps and bounds. I will give them for the past six years :—

1887\$561,716
1888
1889 1,075,692
1890
1891 890,267
1892 1,786,218

Our law exempts all estates which do not exceed \$10,000, and near relatives, such as father, mother, children, husband ,wife, etc., pay no duties except when the estates exceed \$100,000. All property given or bequeathed for religious, charitable or educational purposes is also exempt. Hence it is plain that thousands of estates which pay duties in England, New York and Pennsylvania are altogether exempt from

2 (B.)

duties under our Act. Our measure is extremely moderate, only large estates being affected by it, and the scale of duties it exacts being fair and reasonable.

The State of Maryland also has an Act relating to collateral inheritances, very similar in terms to that of Pennsylvania. The scale of exaction is two and a half per cent., the same parties are exempt, and all estates over \$500 are liable. This being one of the smaller States, with a population of orly 1,042,392, its receipts under this Act will be a matter of special interest. They were for the years named as follows :—

1888	\$57,767
1889	56,392
1890	83,656
1891	67,738
1892	114,009

Several Provinces of the Dominion have passed Acts relating to succession duties in terms similar to our own, and there are manifest indications in other directions that legislation has by no means said its last word on this important subject.

#### PROBABLE INCOME.

A word as to what will be our probable receipts under the Act. It will be remembered that under section 12 the duties imposed by the Act shal! be due and payable at the death of the deceased or within eighteen months thereafter. Our Act came into force July 1st, 1892, so that the year 1894 will, therefore, be the first year in which there will likely be steady, continuous receipts. We may receive this year as much as \$20,000. A comparison with New York and Pennsylvania, population being taken into account, will not assist us much in estimating our receipts for several reasons. In the first place they exact duties from very many estates which we exempt, and in the second place they have several very large cities, and to a much greater extent than here, huge business enterprises, powerful corporations and vast estates. The State of New York during the fiscal year ending Sept. 30th, 1891, gave from its treasury grants in aid to its institutions for the deaf and dumb, the blind, the insane, idiots, juvenile delinquents and for its houses of refuge \$818,777. During the same year it received from succession duties

\$890,267. From this one source of revenue, therefore, it was able to meet during that year all its grants to hospitals, asylums and refuges and still have to the good \$71,490.

The State of Pennsylvania for the fiscal year ending Nov. 30th, 1891, gave by way of grants to hospitals, asylums, homes and indigent insane the large sum of \$1,134,354. For the same year it received as revenue from collateral inheritances \$1,232,766, or nearly \$100,000 more than its total expenditure for hospitals, asylums and charities.

If we will receive, even after the lapse of a few years, enough to meet our grants to hospitals and charities alone (which taken together, amount to only one-fifth of our grants to asylums), we need not be disappointed. Our grants to hospitals and charities have averaged during the last five years \$129,338. Our Act was in force during the last six months of 1892, and for that period I can give honorable members some information which will enable them to estimate approximately our probable receipts. I have had returns sent to me from the Surrogate Registrars of the Province which I have had tabulated. From these returns it appears that during the last half of 1892 there were issued in the entire Province 1,327 probates and 729 letters of administration. Of all these representing as they do 2,056 estates, only 25, or one estate out of every 82, came within the provisions of our Act. Of these 25 so liable 6 belonged to the city of Toronto, 2 to the county of York, 2 to the county of Wellington, 2 to Perth, 2 to Lambton and 1 to each of 12 other counties. We have eleven cities in the Province, and in six of these no single estate came within our Act up to the end of 1892. Of 28 of our counties the same remark may be made. The total amount of duties accruing from the 25 estates referred to, representing our revenue for the period of six months, is somewhat over \$50,000. Nearly one-half of this sum will be paid by a single estate, the owner of which left neither wife nor child. In the case of eleven estates out of twenty-five, from which duty is payable, there was neither wife nor child to inherit. When we have had a few years' experience of the Succession Duties Act, we will all, I venture to say, agree in confirming the general verdict of other countries concerning it, and say that it works fairly, that it has no vexatious characteristics, that it is a just expedient of finance, and that it is as little burdensome as any substitute which could be devised.

#### SALE OF ANNUITIES.

We received as the proceeds of a sale of annuities \$160,000. Altogether we have had six of these sales. This last one resulted more favorably for the Province than any previous one, the purchaser realizing less than 4 per cent. on his investment. Honorable members will notice with satisfaction that whereas on each previous occasion we sold annuities to the amount of from \$240,000 to \$270,000, the amount sold last year was only \$160,000. This is due of course to the fact that our railway aid certificates which mature from year to year, are rapidly decreasing in amount. The annuities I am speaking of replace these maturing rail. way aid certificates, so that in selling annuities we do not add one dollar to our liabilities, nor do we decrease our surplus to the extent of a dollar. We postpone the payment of the railway aid certificates, and replace them with these annuities. From 1872 to 1883, inclusive, we each year promptly retired these railway aid certificates, which represent the railway obligations of the Province incurred in its pioneer days, our total expenditure for this one purpose for the period named being \$3,658,096. We also retired the certificates which matured in 1888, 1889 and 1890, and paid out in doing so \$744,645. In other words, in 15 years out of 21 we paid off our maturing railway certificates the day they became due. In six years only out of 21 have we postponed payment by means of our sales of annuities. We deferred payment during the years referred to because of our large exceptional expenditures during those years, such as that in connection with the construction of these new buildings. It will not be necessary to sell annuities this year or next year, inasmuch as we will have ample funds wherewith to retire the maturing railway aid certificates and meet all our other requirements.

To sum up what I wished to say as to our receipts for the year, I will only add, as honorable members will notice, that they are greatly in excess of our estimate. We estimated that we would receive \$3,266,572. We actually received \$4,457,478, a difference on the right side of \$1,190,906. I speak, of course, of ordinary receipts, and do not include payments made to us on account of drainage debentures, or the proceeds of our sale of annuities.

#### EXPENDITURE, 1892.

Civil Government	\$235,760	61
Legislation	132,597	76
Administration of Justice	391,689	80
Education	653,161	46
Public Institutions Maintenance	818,435	77
Immigration	8,334	86
Agriculture	167,282	14
Hospitals and Charities, including County Houses of		
Refuge	151,574	67
Repairs and Maintenance	61,133	92
Public Buildings	393,969	14
Public Works	21,824	85
Colonization Roads	103,655	39
Charges on Crown Lands	131,863	80
Refunds	21,912	11
Miscellaneous	117,815	98
	3,411,012	26
Drainage Debentures	33,193	64
" " (Tile)	10,400	00
Railway Aid Certificates	158,189	58

New Parliament Buildings	323,212 17
Land Improvement Fund (Special)	2,049 74
University of Toronto	60,000 00
Stationery purchased \$14,248 32	
" distributed 13,554 03	004.00
	694 29

Annuity

6.6

\$4,068,951 68

70,200 00

I will now speak briefly of the expenditures of 1892. Our expenditure for Civil Government was under the sum voted by \$3,800. It exceeded the expenditure of 1891 owing partly to the fact that a new department had been added, viz., the Bureau of Mines, which entailed an expenditure last year of \$6,161. The usefulness of such a bureau is not questioned. Indeed we are blamed for not spending more money in connection with the development of our mineral resources. Our first expenditure for the Bureau of Mines was in 1891, the amount being \$4,680, which, however, in that year was charged not under Civil Government, but under Crown Lands expenditure.

The volume of work in the Insurance Department has greatly increased, and this involves additional expense. This last increase is more than counterbalanced, however, by the increased revenue derived from the same department, to which I have already alluded. As is to be expected, the work of the various departments is constantly expanding. An ever increasing volume of business requires more clerks from to time. Within a period of five years, for example, the work in the Treasury Department has almost doubled. Within that time the number of letters received by the department and the number sent has more than dou bled. In 1887 we issued 10,011 checks, and in 1892 14,678. The same statement applies to the other departments, and, if the work is to be efficiently done, an increased expenditure is unavoidable.

In making comparisons between different years as to the cost of Civil Government it must not be forgotten that our expenditures for salaries and expenses in connection with Education were not charged to Civil Government until 1879, and that the transferring of Mechanics' Institutes from Agriculture to Education in 1886 also added to the cost of Civil Government.

PROVINCIAL BOARD OF HEALTH.

The business of the Province is not being conducted in a more costly manner now than heretofore. From time to time we have been compelled to make provision for new services and to undertake new functions. We spent last year on account of the Provincial Board of Health \$8,075, a sum exceeding the average of the last five years by \$701. We cannot over-estimate the importance of the work assigned to this Board, of the vast interests committed to its keeping. At this very juncture we may well consider in what way its efficiency and usefulness may best be increased. The dread visitation of cholera of last year, from which this continent so fortunately escaped, and the fear that there may be a fresh outbreak as virulent and more widespread this year, demand unremitting care and caution on the part of all those whose duty it is in any way to safeguard the public health. Not only have we to keep in view the possibility of an outbreak of cholera; we must also remember that towards the close of last year and since that time both typhoid fever and diphtheria have been alarmingly prevalent in some of the large cities, such as Philadelphia and St. Louis, and that the supposed cause of these epidemics, namely, an impure water supply, may some day lead

to similar serious trouble nearer home. The members of this House can do much, our newspapers—the very best agency we have for educating the public in sanitary matters —are doing much in the way of d spelling those prejudices which seem to interfere with the increasing usefulness of our Local Boards. It is to be hoped that our people will promptly aid the Local Boards in adopting every possible precaution so as to strengthen their defences and thus secure, comparatively speaking, at any rate, an immunity from some of the very worst forms of disease which afflict humanity.

Our Provincial Board, as we all know, has on more than one occasion during the ten years of its existence proved fits usefulness. No matter how well-timed and excellent our health legislation may be, it can only produce the desired results through the active intervention of skilful experts who have specially devoted themselves to the investigation of the various conditions and circumstances which favor the diffusion or the prevention of disease. Our Board aims, as do all Health Departments, at making the sanitary experiences of every locality a guide for the local boards and authorities in every other locality. Its officers by investigating the causes of the prevalence of infectious diseases in this or that locality, by conference with the local boards, by examining the sanitary conditions, become skilful in pointing out the weak spots and determining the cause of the trouble. England furnishes the best possible illustration of the immense value of an efficient sanitary department and of the plain fact that sanitation and safety go together. That sanitary improvement in England has been marked is conclusively shown by the fact that the death-rate from cholera has rapidly diminished on the occasion of each successive outbreak. These outbreaks, occurring after intervals of several years, were equally virulent, so that the marked diminution in the death-rate could only be attributed to sanitary reform. No such diminution can be pointed to in other European countries where sanitary legislation has been less active and where efficient health departments have not been established. In the light of last year's experience we may rejoice to know that an everincreasing attention is being paid to matters of health and quarantine, and that the gospel of pure water, efficient drainage and cleanliness generally is being vigorously preached almost the whole world over.

#### THE PUBLISHING DEPARTMENT.

For legislation we spent nearly \$8,000 more than our estimate. We did not spend all that the House authorized as to some items such as salaries and the library. On the other hand the stationery, printing and binding accounts were unusually large. It is in the power of the . House and of the Printing Committee to limit and control these items. If extensive returns and voluminous reports and large editions of them are insisted on, the responsibility in connection with the extra expense incident to printing and binding cannot fairly be charged to the Government. I do not say that the extra printing in connection with our work of last session involved a waste of money. For example, the statutes of last session contain 1,000 pages, being twice as many as the volume of the previous year. The volumes for 1888 and 1889, taken together, contain only 642 pages. The cost of printing the statutes of 1892 was \$7,394. The 1891 volume cost only \$3,580. Last year's volume is the largest we have ever published. The volume containing the Consolidated Municipal and Assessment Acts, so useful to all municipal officers and the public generally, cost over \$1,500. In 1887 we had six volumes of sessional papers, containing 4,392 pages. In 1892 we had eight volumes, containing 5,830 pages. The printing and binding of the six volumes cost \$4,704, while the cost of the eight volumes was \$6,867. The number of the reports and other official documents published for the Legislative Assembly and the Departments has been steadily increasing. There has been an increase in the number of more than 50 per cent. since 1887. The number published last year exceeds that of 1891 by 32,000. We spent for publishing these reports \$12,600 more in 1892 than we did in 1887.

#### ADMINISTRATION OF JUSTICE.

For administration of justice we spent \$391,6:9, being \$7,279 less than we spent in 1891. Of this amount, some of the largest items are: \$158,085 spent on criminal justice account; \$58,676 in the maintenance of the different Courts and payment of officials at Osgoode Hall; \$25,000 given to Surrogate Judges as commutation for fees; \$60,000 to the seven districts, Algoma, Thunder Bay, Rainy River, Muskoka, Nipissing, Haliburton and Manitoulin; \$17,100 to the Deputy Clerks of the Crown; \$10,700 to shorthand reporters; \$8,882 to Crown Counsel prosecutions ; \$5,275 to Local Registrars, and \$4,899 to Sheriffs. A moment's consideration of these items reminds us that all these expenditures very directly tend to lessen the burden which would otherwise fall on the municipalities.

#### FOR EDUCATIONAL PURPOSES.

We spent last year for educational purposes \$653,161. This Legislature, in the matter of educational grants, has always been extremely liberal. We may in this House differ as to the relative importance of this or that branch of our system, and some may contend that we should increase our grants in this or that direction, but no one ever complains that our total appropriation is too generous. We are bappily agreed as to the main consideration; our differences concern only matters of Not a few of us may think, for example, that we attempt (and detail. I now speak of our public schools, which should be, of course, our chief concern) to do too much, that the programme of studies is too diffuse, that there is undue haste and hurry at the expense of thoroughness and utility. In a comparatively new country, where leisure and luxuries have as yet but little place, our first and constant aim should be to secure thoroughness in all the rudimentary studies, and in this way and to this extent, at any rate, to reach every child in the State. Of our total educational grant, \$4 out of every \$5 was given to our public schools. We have, as results show, fully appreciated the very prominent place they must ever fill in any sound system of education. Hon. members must have noticed that there has been, recently, considerable discussion across the lines concerning the Public School system there in vogue, its evils, its merits, its defects. Dr. J. M. Rice, whose opinion in such matters is entitled to great weight, was during last year deputed under the auspices of The Forum to visit and report upon the schools of the leading cities in the United States. He spent five months engaged constantly in this work, and visited the schools in 36 cities, observing critically and carefully the teaching and methods of more than 1,200 teachers. His comments and criticisms have, as would be expected, excited considerable discussion, and must result in great good. His report is, all things considered, very disappointing to all those who had fondly cherished the delusion that their system had almost attained to absolute perfection. He complains, for example, that chaos is the chief

characteristic of their system, and by that he means that each city and county may have a different aim, and that there is therefore no attempt at healthy uniformity. He states that the teachers themselves furnish the greatest problem, and he laments the fact that so many teachers in the schools he visited were untrained. The main remedy he suggests is the employment of professionally trained teachers, and none others, and he recommends also additions to the supervisory or inspectoral staff. We can all agree with him in attaching as a consideration of the first importance great weight to the qualifications, literary and professional, of our teachers, and we can congratulate ourselves that we have made an earnest and systematic attempt, at any rate, in the direction of securing for our every school professionally trained teachers. For example, 80 per cent. of all the teachers in the state of New York, 36 per cent. of those in Massachusetts, and 79 per cent, of those in Pennsylvania (I speak of the year 1891), had not received any professional training. Through our Normal and County Model Schools we give professional training to every one of our teachers Our two Normal Schools at Toronto and Ottawa are each year adding largely to our army of professionally trained teachers. During the last three years these two schools issued certificates to 1,203 teachers. Of these 1,203 teachers, 873, or 72 per cent., were females. At the rate of 400 a year the ranks of the profession are being filled up with this very valuable contingent. In 1891 we had 8,336 teachers, and I am glad to say that 2,898 of them, or 35 per cent., had received professional normal school training. Of these 8,300 teachers, only 1 out of every 33 held a first-class certificate, while 3 out of every 8 held a second-class, and more than one-half of them a third-class certificate. Much remains to be done, I am free to admit, in improving the quality of the training now given. I hope the Minister, who has accomplished so much in this and other directions, may find a way to lengthen the Model School term, to broaden its cur\_ riculum, and otherwise add to its usefulness. Let us not forget that our public school teachers receive their training in our High Schools, and that the influence of the High Schools in this way reaches every school section in the Province. From a public school standpoint therefore we must maintain and increase in every way possible the efficiency of our High Schools.

I may say in passing that the average salary paid to our teachers exceeds that paid in New York, Pennsylvania or Massachusetts, three of the most progressive and important States of the Union.

#### A HIGH STANDARD.

To build up our public schools, and thus to accomplish the greatest good for the greatest number, we must pay marked attention to the examination of our teachers, to the frequent supervision of their work through competent inspectors, as well as to the work of our county model schools. As a proof that we have kept these main considerations well in view, I will point to our increased expenditure in these three directions. For these objects we spent in 1892 \$36,376 more than in 1882. Or, consider the expenditure in detail under these three heads :---

In 1882 we spent for inspection of public schools.	\$31,474
In 1892	54,893
In 1882 we spent for examination of teachers	10,478
In 1892	20,745
In 1882 we spent for county model schools	10,350
Tn 1809	12 040

In 1892..... 13,040

For education generally we spent in 1890 \$626,142; in 1891, \$645,-115, and in 1892 \$653,161. Our expenditure for public schools has increased by \$50,000 during the last five years.

#### CARE OF THE DEPENDENT.

For Public Institutions' Maintenance we spent last year \$818,435. Of all our ordinary expenditure for the year, nearly one dollar out of every four dollars went for this purpose. We have, sir, I think, just reason to be proud of our numerous public institutions, meeting, as they do, our every need; of their excellent equipment, of their careful supervision and efficient management. I have on a previous occasion pointed out that this large expenditure is growing from year to year, and that it must continue to increase from time to time, so long as the number of our insane continues to increase.

In 1886 there were in our asylums 3,090 patients; in 1887, 3,132; in 1888, 3,386; 1889, 3,468; in 1890, 3,632; in 1891, 3,888; in 1892 4,072; and this represents an increase of  $31\frac{1}{2}$  per cent. in seven years. With our new buildings at Mimico, where we have eleven cottages, the comfortable homes of our chronic insane, and at Orillia, we have overtaken present needs. At Mimico 531 patients were cared for last year, and at Orillia 497. We will no longer hear of the detention of insane persons in our gaols, a matter which, until recently, has been the subject of more or less complaint. We promptly provided last year accommodation for all patients who were fairly entitled to asylum treatment. We have had ample accommodation in reserve, as well for the 60 or 70 patients who were out on probation, and who are always re-admitted without notice. Work has been begun on the new asylum at Brockville which, with its main building and six cottages included, when completed, will accommodate 530 patients. We have therefore well overtaken the demands so forcibly made upon us during recent years.

The per capita cost of maintenance at our asylums last year was \$135.15. In 1891 it was \$144.38. This is much lower than the per capita cost at similar institutions in the United States.

#### FOREIGN BORN INSANE.

We had, as I have said, in our asylums on 30th September last 4,073 patients. Those who deplore the fact that the number is so large, and that it is increasing, will be interested in learning that of this number, 1,636, or 40 per cent, were foreign-born. According to our last census returns, only 20 per cent. of the population of the Province is foreignborn. While therefore, 80 per cent. of our total population was born in Canada, only 60 per cent. of the inmates of our asylums was born in Canada. The number of the insane in the Province of Quebec, is also increasing year by year. In our asylums we care for one out of every 526 of our whole population. In Quebec the proportion is one out of every 476. In Great Britain, also, the progressive increase of insanity is very noticeable, and is regarded as an alarming evil. The number of the insane in that country has more than doubled during the present generation. In Ireland there is one pauper insane person to every 280 of the population, the proportion in England being one to every 335, and in Scotland one to 392.

#### LIBERAL GRANTS.

Our grants to our asylums greatly exceed the grants given by the Quebec Government. While we spent for their maintenance in 1891,

\$548,630, and in 1892 \$551,201, Quebec spent \$268,631 in 1891, and \$298,834 in 1892. In the last two years we spent in this direction \$532,366 more than the Quebec government. The number of inmates in our deaf and dumb and blind asylums, on the other hand, is, I am glad to say, not increasing. The number for last year was 386, and in 1891 it was 393. The same remark may be made of our penal institutions, the Central Prison and the two reformatories. In fact, while the number in these was 737 in 1891, it was only 636 in 1892. If we review the last six or seven years, the result is that both as to our deaf and dumb and blind asylums and our penal institutions the number of inmates is either stationary or decreasing.

We voted for Agriculture \$174,595, and of this we spent \$167,282. We spent nearly \$20,000 more for this vastly important service than we did in 1891, and \$41,000 more than we did in 1890. Nearly \$91,000 was distributed amongst the district and other societies, and \$53,000 was spent in connection with the Farm and College at Guelph. The printing of bulletins and reports in larger numbers than heretofore, and the general work, so much appreciated, of the Bureau of Industries, cost us nearly \$13,000. For the travelling dairy we spent \$6,300, and from all directions we hear highly complimentary reports of the excellent work it has accomplished. Our revenue for the year from the College was \$6,961, and from the Farm \$10,164, and these amounts considerably exceeded the expectations of the Minister. We spent for Farmers' Institutes \$8,191, nearly \$2,000 more than our vote. At the same time our total expenditure for Agriculture was, as I have stated, within the sum voted by the House.

It will be noticed that our ordinary expenditures are classified under fifteen leading heads, such as Civil Government, Legislation, etc. As to no less than thirteen of these we have kept within the estimate, and spent less than the House authorized us to spend. The House voted for these different services \$3,599,907, and of that sum \$138,785 remained unused at the end of the year.

#### A REVIEW.

Our estimated receipts for the year were \$3,266,572. Our actual receipts were \$4,457,478. We therefore on the one hand received \$1,190,906 more than we expected, and on the other spent \$138,785 less

than we voted. Further, our total ordinary and special expenditures for 1892 were less than those of 1891 by \$94,502. When we take into account our abnormally large capital expenditures for public buildings, and our other exceptional expenditures, this statement will, I know, be received with great satisfaction. In the last five years we have spent on public buildings alone \$2,069,237. During the preceding period of five years we spent \$983,772. We spent more than twice as much in this way during the last five years as we did during the preceding period. Nor has anyone said, nor will anyone now say, that a dollar of this vast expenditure was useless or uncalled for. On these new buildings alone we spent last year \$323,202, or more than \$1,000 a day for each working day of the year. Up to the end of 1892 we have spent upon them \$1,107,600. As to their cost, their excellence of design, their structural conveniences, their solidity of finish, their adaptability to our needs generally, we freely invite, nay, we challenge, inspection, criticism and comparison. (Applause.) They are an ornament to this city, a credit to the Province and a lasting monument to the ability and integrity of the Commissioner of Public Works. (Renewed applause.) To the Commissioner himself, and to this, the most important of the several large public buildings erected during his long and honorable term of office, I may well apply the words spoken of another on a similar occasion, and say that the whole of the money placed in his hands has been administered with a single eye to the promotion of the objects for which it was given. It has paid no toll on the way, undergone no diminution, but has been wholly applied to public purposes, nor has there been any sign of carelessness in its administration.

#### LARGE PUBLIC WORKS.

Those who wish fairly to review our finances will keep in mind the fact that we have spent within the last few years on three large buildings just completed over \$2,000,000. I refer to these buildings we now occupy and to the Mimico and Orillia asylum buildings. No one with any pretence to honesty can fairly discuss our finances without special allusion to these large capital expenditures, which every one in this House now approves of, and which were not undertaken one day too soon. No part of Her Majesty's Empire, no State in the Union, can, all things considered, boast of public buildings surpassing ours in point of number, convenience, excellence of finish or equipment. To attempt to review our finances and to keep out of sight our vast outlay of money in railway aid, in public works, on public buildings and their up-keep, is misleading and dishonest.

Mention will be made of our railway obligations. Overlooking for one moment the fact that they are future and not present obligations, and also that they are rapidly diminishing in amount, and that we have paid off by far the greatest part of them, let me remind the House that we have in these three buildings alone to which I have just alluded assets more than sufficient to counterbalance all our obligations of every kind, present and future, railway and otherwise, and these three buildings form but a small fraction of our assets.

#### OTHER LARGE EXPENDITURES.

I have thus far been speaking of ordinary expenditures. Outside of these we have large exceptional expenditures incurred for special purposes. For example, there is \$60,000 given last year to the University, We gave \$100,000 in 1891, and this \$60,000 is in full of the amount we voted in consequence of its disastrous loss by fire. We invested \$43,593 in loans to municipalities for drainage purposes, and we paid \$158,189 to meet our railway obligations. Of this last sum we paid \$142,618 to retire maturing railway certificates and \$15,571 as a direct cash payment to the Port Arthur, Duluth and Western railway, this amount representing the subsidy we voted for its last five miles. Instead of issuing certificates and postponing payment we made a cash payment in full of the sum we voted. We paid for railway certificates in 1891 \$252,179. The difference between this sum and the amount paid in 1892, being nearly \$100,000, is the measure of our improved position. Our railway load is that much lighter, and at the end of three years more will be again decreased. The payments to retire railway certificates for the next ten years will average \$141,605 per year less than those of the last ten years. The payments for annuities will average \$34,940 a year more for the same period. Taking both together, railway aid certificates and annuities, our burden for the next ten years will be \$106,658 a year lighter than for the past ten years.

There are several other exceptional expenditures, such as \$10,000 for the relief of the sufferers through the St. John's fire, \$14,140 for the Columbia Exposition and \$6,419 for the Imperial Institute Exhibit, these items appearing under the head of Miscellaneous Expenditure.

ASSETS OF THE PROVINCE.

1. DIRECT INVESTMENTS :-

Dominion 6 per cent, bonds	\$	200,000 00
Drainage, 5 per cent. debentures, invested		
31st December, 1892	\$230,755 15	
Tile, 5 per cent. debentures invested 31st		
December, 1892	98,203 96	
Drainage work-Municipal amounts	167,321 37	
		496,280 48
		\$696,280 48

2.-CAPITAL HELD AND DEBTS DUE BY THE DOMINION TO ONTARIO, BEARING INTER-EST :-

Choarlos Shake or Listery as	and the second s				
Balance of unpaid Subsidy and other credits		87			
creatis			3,605,906	00	
Common School Fund :			0,000,000		
Collections by Dominion	1.520,950	24			
Collections by Ontario, after deducting	_,,				
Land Improvement Fund, and 6 per					
cent. for collections to 31st December,	the state				
1889	936,729	10			
1000		_			
	2,457,679	34			
Ontario's share, according to population,					
1891			1,441,882	90	
			5,047,788	90	
Less Dominion bonds issued in 1891 in					
part payment of above			500,000	00	
		-		-	4,547,788 90
3BANK BALANCES :-					
Special Accounts			550,000	00	
Current Accounts			63,787		
Current Litternet				-	613,787 89
			ange		5,857,857 27

#### LIABILITIES OF THE PROVINCE AT PRESENT PAYABLE.

1BALANCE DUE TO MUNICIPALITIES re SUR-			
PLUS DISTRIBUTION			\$1,291 30
2LAND IMPROVEMENT FUND :-	San a free an		
Balance due to Municipalities under 45	Maria and State		
Vic., Cap. 3 and 49 Vic., Cap. 6		\$3,256 5	7
Balance due to Municipalities under 54			
Vic., Cap. 9		4,543 31	L
a 0 1 a 0			- 7,799 88
3QUEBEC'S SHARE OF COLLECTIONS BY ON-	11211		*
TARIO ON ACCOUN OF COMMON SCHOOL LANDS IN 1890-91-92 :-			
Collections on lands sold between 11th			
June, 1853, and 6th March 1861	\$24,748 36		
Less 6 per cent. cost of management	1,484 90		
		23,263 46	3
Less one-quarter for Land Improvement			
Fund		5,815 80	3
	-		
		17,447 60	)
Collections on lands sold since 6th			
March, 1861	7,198 20	360	
Less 6 per cent. cost of management	431 89		
		6 766 3	

Quebec's proportion according to population, 1891 .....

Total .....

Surplus of Assets after deducting Liabilities presently payable ..... 24,213 91

10,007 97

19,099 15

\$5,838,758 12

But little explanation is called for concerning our assets and liabilities. The amount we have invested in drainage loans to the municipalities does not vary much from year to year. We are increasing the loans on drainage debentures, while the amount due us on account of drainage works is decreasing from year to year. The Province has not been engaged in constructing drains during recent years, so that each year the amount due us on this account will be reduced.

The question of the amount of the trust and other funds which the Dominion holds for the Province will soon engage the attention of arbitrators, and I fully expect that in the financial statement of next year a recital of the progress made in the interval in adjusting and finally 3 (B.) settling all these matters of unsettled accounts in which the Dominion and the two Provinces are concerned will prove of unusual interest. The arbitrators held their first meeting last month in Ottawa and will meet again this month to hear counsel on an important branch of the case submitted to them. Chancellor Boyd, who has been appointed chairman, is the arbitrator for Ontario, Judge Burbidge of the Exchequer Court for the Dominion Government and Judge Cassault for Quebec.

The award which made a division of the assets of the old Provinces and the interpretation of some of the clauses of which is a matter in dispute, was made in 1870, and owing to objections on the part of Quebec it was referred to the Privy Council and by it confirmed in 1878. In the intervening years since 1870 several difficulties in the way of a settlement have been removed. All parties are, I think, now determined to hasten a settlement. I can assure the House that the Government will continue to do all in its power to facilitate the arbitration. Our case, and we all agree that it is one of momentous importance, is very safe in the hands of the Attorney-General.

We began the year with a credit bank balance of \$19,818. Our total receipts for the year were \$4,662,921, and our total expenditures \$4,068,951, so that at the close of the year we had on hand a cash balance of \$613,787. Of this amount we had \$550,000 on special deposit in our banks and \$63,787 deposited on a current account. In our statement of assets, as heretofore, we do not include, as we well might do, the value of the site of the old Parliament Buildings, which the Legislature authorized us to sell in anticipation of the construction of these new buildings. Nor do we include large sums due us as unpaid balances on Crown Lands. We do not include various other valuable assets, such as the numerous and expensive public buildings which we possess and which commercial corporations such as banks, loan and insurance companies always include in their statements of assets. This being kept in view, honorable members will, I am sure, notice with pleasure the fact that our surplus at the end of 1892 amounted to \$5,838,758.

#### THE COMING YEAR.

A few general words as to the anticipated operations of this present year and I will close.

As honorable members will notice, our estimated expenditure for the year is \$3,559,185. I can promise that our actual expenditure will, as in

former years, be kept well within this estimate. For agriculture, education and hospitals and charities we ask larger grants than heretofore. Increases in these services seem to be automatic and necessary.

ESTIMATED RECEIPTS, 1893.

Subsidy	\$1,196,872 80
Interest on Capital held, and Debts due by the Domin-	
Interest on Investments 45,000 00	)
	320,000 00
CROWN LANDS DEPARTMENT :	
Crown Lands \$50,000 00	)
Clergy Lands 5,000 00	
Common School Lands	
Grammar School Lands 1,000 00	
Woods and Forests 1,734,000 00	
	1,800,000 00
PUBLIC INSTITUTIONS :-	
Toronto Lunatic Asylum	
London " 16,000 00	
Kingston " 4,000 00	
Hamilton " 14,000 00	
Orillia "	
Reformatory for Females	
" Boys 700 00	
Central Prison 100,000 00	
	178,700 00
Education Department	45,000 00
Casual Revenue	70,000 00
Licenses	300,000 00
Law Stamps	90,000 00
Algoma Taxes	
Assessments, Drainage Works	
" Insurance Companies	3,000 00
" Removal of Patients	6,000 00 -


Total...... \$4,030,572 80

We estimate, on the other hand, that we will receive during this year \$4,030,572, an amount largely in excess of last year's estimate, as well as of the estimate of 1891. I am confident that actual results will prove it to be a careful and moderate estimate. We expect therefore to be able to provide, out of the ordinary receipts of the year, for all our ordinary expenditures, and in addition thereto retire the maturing railway certificates and annuities and still have a comfortable surplus on the year's transactions.

#### THE ATTORNEY-GENERAL.

In October, 1872, the Attorney-General took office, and from that date until now he has with untiring energy and unprecedented success devoted himself to the faithful discharge of the many and important duties of his high office. No other Premier, whether in England or in any of the colonies, has served the people as Premier so many consecutive years. Nor has the career of any other Premier been marked with more valuable or distingushed services. The past twenty years have been replete with change, progress and development, and from time to time we have been confronted with problems of such momentous importance to the Province that upon their satisfactory solution its welfare in a great degree depended. These problems have for the most part been happily solved. Contests in courts of law affecting most vitally and at different points our dearest interests have been forced upon us and verdict after verdict in these important issues must be placed to the credit of the Attorney-General. At one time he is called upon to resist an attempt to withhold from the Province one-half of its territory, at another time to repel an attack made against its legislative rights, and at all times the cause for which he pleads wins the victory. The line so difficult of demarcation, separating and distinguishing the respective spheres of jurisdiction of the Federal and Provincial Governments, has in some important particulars, at any rate, been well defined, and in this work in critical junctures of affairs his special tact and ability have been frequently displayed. The legislation of the Province these twenty years has, under his firm guidence, been prudent, opportune and progressive ; the administration of its affairs has been honest, efficient and sympathetic. A Premiership of such long duration, marked with such bright characteristics, is surely deserving of special comment.

Mr. Speaker, I move that you do now leave the chair.



Years.	Dominion of Canada Sub- sidy and Specific Grant.	Dominion of Canada, Inter- est on Special Funds.	Dominion of Canada, Mar- riage Licenses and Muni- cipal Loan Fund, etc.	Interest on Investments.	Crown Lands Department.
	\$ c.	\$ c.	\$ c.	\$ c.	\$ c.
$\begin{array}{c} 1867 \\ 1868 \\ 1869 \\ 1870 \\ 1870 \\ 1871 \\ 1872 \\ 1873 \\ 1873 \\ 1873 \\ 1875 \\ 1875 \\ 1876 \\ 1877 \\ 1878 \\ 1878 \\ 1878 \\ 1880 \\ 1881 \\ 1881 \\ 1882 \\ 1881 \\ 1882 \\ 1883 \\ 1884 \\ 1885 \\ 1885 \\ 1886 \\ 1887 \\ 1886 \\ 1887 \\ 1888 \\ 1889 \\ 1890 \\ 1891 \\ 1891 \\ 1892 \\ \end{array}$	$\begin{array}{c} 1,196,872 & 80 \\ 1,196,872 & 80 \\ 1,196,872 & 80 \\ 1,196,872 & 80 \\ 1,196,872 & 80 \\ 1,196,872 & 80 \\ 1,196,872 & 80 \\ 1,196,872 & 80 \end{array}$	$\begin{array}{c} 136,696 \ \ 62\\ 207,903 \ \ 86\\ 279,111 \ 10\\ 279,111 \ 10\\ 279,111 \ 10\\ 279,111 \ 10\\ 279,111 \ 10\\ 279,111 \ 10\\ 279,111 \ 10\\ 280,000 \ 00\\ 300,000 \ 00\\ 00\ 00\\ 300,000\ 00\\ 00\ 00\ 00\\ 00\ 00\ 00\\ 00\ 00$	134,874 23 283 99 37,654 05 35,466 00 35,361 00 41,057 00	80,236 43 146,123 65 148,703 60 221,757 95 256,914 83 248,130 68 232,101 06 164,170 43 222,251 18 156,251 46 127,645 70 198,437 42 82,204 41 101,927 93 76,324 28 57,521 79 50,284 86 55,893 63 66,169 32 *95,987 69 75,025 98 63,596 94 41,023 31 36,739 31	$\begin{array}{c} 142,889 & 63\\ 632,113 & 65\\ 879,542 & 34\\ 736,426 & 10\\ 869,585 & 36\\ 1,437,372 & 52\\ 1,121,264 & 46\\ 717,248 & 28\\ 640,346 & 34\\ 640,015 & 92\\ 628,712 & 90\\ 445,278 & 92\\ 457,340 & 27\\ 616,311 & 96\\ 992,504 & 01\\ 1,095,152 & 24\\ 635,447 & 25\\ 570,305 & 41\\ 736,864 & 95\\ 814,813 & 28\\ 1,113,142 & 77\\ 1,436,336 & 28\\ 1,103,443 & 09\\ 1,159,681 & 75\\ 2,252,972 & 27\\ \end{array}$
Total	29,056,631 87	4,691,494 18	784,696 27	3,010,455 09	23,071,567 83

# STATEMENT of Receipts by the Treasurer of the Province

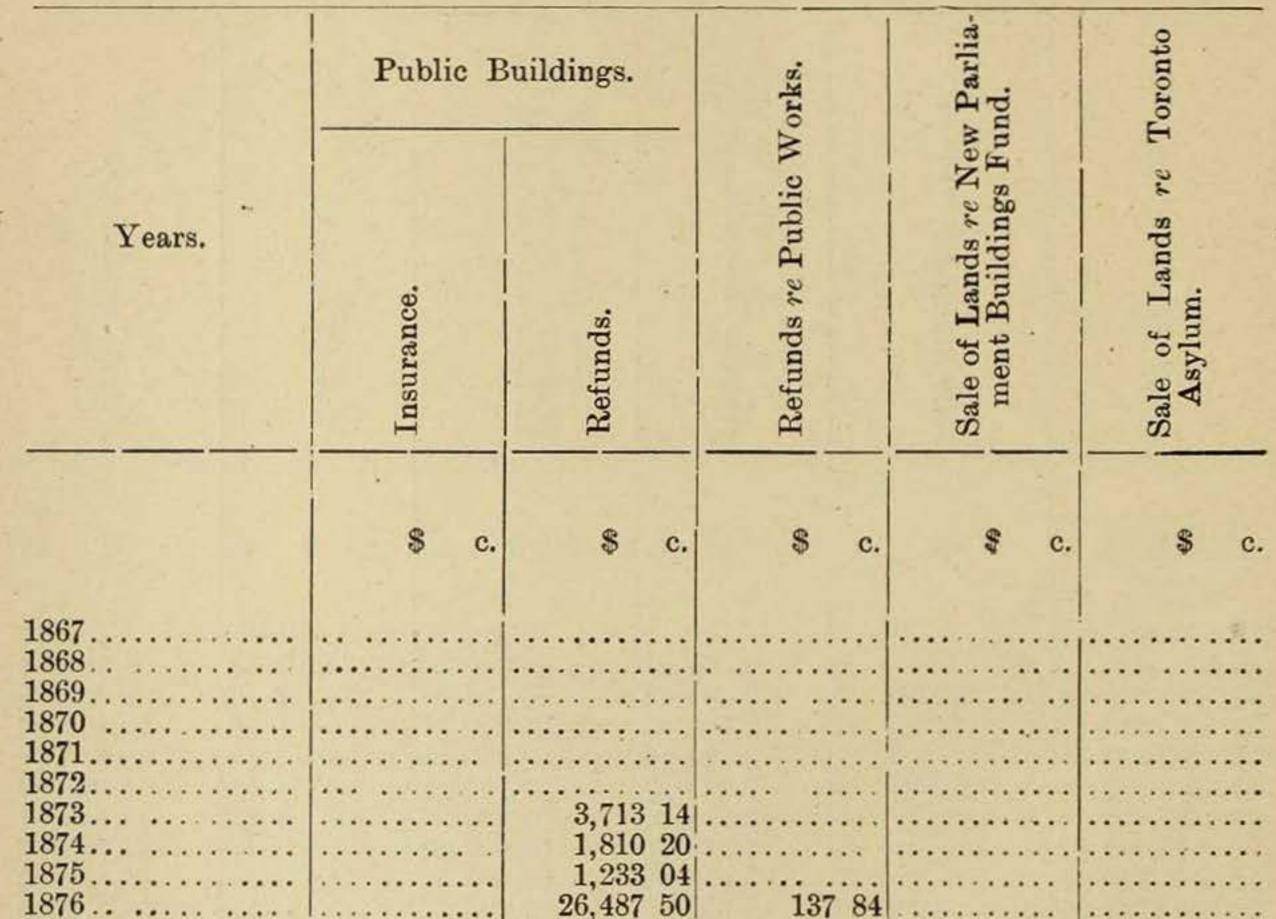
-

Licenses.	Law Stamps.	Algoma Taxes.	Education Department.	Casual Revenue.	Public Institutions.
\$ c.	\$ c.	\$ c.	\$ c.	\$ c.	\$ c.
58,924 74 60,652 26 58,558 55 75,355 96 82,152 78 115,499 17 107,590 10 85,257 56 78,820 96 75,529 85 85,220 17 91,207 68 91,604 01 92,360 72 96,460 50 211,353 71 162,330 07 211,162 76 202,455 56 233,785 59 302,734 44 312,007 55 298,183 96 294,757 98	$\begin{array}{c} & & & & & & & & & & & & & & & & & & &$	$\begin{array}{c} 95 & 34 \\ 2,664 & 11 \\ 2,547 & 56 \\ 5,014 & 12 \\ 7,685 & 27 \\ 3,801 & 90 \\ 5,571 & 43 \\ 5,045 & 45 \\ 4,993 & 07 \\ 1,032 & 35 \\ 585 & 76 \\ 9,943 & 96 \\ 1,863 & 92 \\ 16,210 & 64 \\ 14,099 & 22 \\ 4,106 & 02 \\ 2,215 & 85 \\ 1,620 & 38 \\ 13,143 & 40 \\ 15,247 & 60 \\ 2,275 & 73 \\ 3,911 & 49 \\ 2,093 & 10 \\ 4,155 & 63 \\ 4,172 & 55 \\ \end{array}$	$\begin{array}{c} 24,976 \ 07\\ 26,649 \ 17\\ 35,450 \ 65\\ 53,797 \ 58\\ 51,480 \ 21\\ 55,307 \ 31\\ 57,808 \ 25\\ 57,805 \ 65\\ 57,781 \ 38\\ 51,793 \ 61\\ 47,961 \ 95\\ 44,284 \ 27\\ 31,450 \ 42\\ 30,052 \ 86\\ 28,175 \ 25\\ 37,969 \ 35\\ 38,749 \ 72\\ \end{array}$	$\begin{array}{ccccccccc} 10 & 00 \\ 43,011 & 33 \\ 12,870 & 33 \\ 20,810 & 91 \\ 23,567 & 20 \\ 26,776 & 99 \\ 77,355 & 83 \\ 28,548 & 80 \\ 24,178 & 85 \\ 19,457 & 23 \\ 29,526 & 35 \\ 20,293 & 25 \\ 29,526 & 35 \\ 20,293 & 25 \\ 20,293 & 25 \\ 29,526 & 35 \\ 20,293 & 25 \\ 20,293 & 25 \\ 20,293 & 25 \\ 29,592 & 91 \\ 32,752 & 50 \\ 30,578 & 77 \\ 29,578 & 83 \\ 33,426 & 45 \\ 39,556 & 48 \\ 42,572 & 83 \\ 33,426 & 45 \\ 39,556 & 48 \\ 42,572 & 83 \\ 44,589 & 95 \\ 46,819 & 02 \\ 53,310 & 44 \\ 52,015 & 99 \\ 55,861 & 80 \\ 70,257 & 03 \\ \end{array}$	

- e ----

of Ontario from July 1st, 1867, to December 31st, 1892.

## STATEMENT of Receipts by



$\begin{array}{c ccccccccccccccccccccccccccccccccccc$	
1877         11,925 71   117 16	
1878 9,000 00 5,138 46 521 91	
1879 6,900 00 625 63	
1880 1,500 01 29,338 20 18 00	
1881	
1882 1,500 00 707 95	
1883	
1884	
1885	
1886 21,608 11 6,155 48 15,716 67	
1887	
1888   1,616 36   4,000 09   400 00 28,861 71 30,47	
1889	
1890 15,359 06 2,913 50 315 74 82,97	
1891 116 63 315 74	
1892 4,083 13 6,472 87 2,26	
Totals 73,115 10 101,560 98 1,194 91 174,210 04 235,56	6 08

## the Treasurer.-Continued.

4 1

Municipal Loan Fund.		Drainage Works rent charges.	Drainage Debentures.	Annuities.	Totals.
\$	c.	\$ c.	\$ c.	\$ c.	\$ c.
					182,899 63
68,178	56	· · · · · · · · · · · · · · · · · · ·			2,250,207 74
191,403	20	••••	•••••	•••••	2,625,179 29
38 508	10		•••••		2,500,695 70
50,179	16	•••••			2,333,179 62 3,060,747 97
28,951	26		1,125 60		2,961,515 31
831,909	33		2,888 31		3,446,347 93
652,505	49		10,444 58		3,156,605 81
113,444	44	16,211 71	27,406 05		2,589,222 83
		570 88	29,625 69		2,502,566 04
10,288	and the second se		30,780 13		
1,652	and the second sec				2,287,951 39
51,735	a service	0.000 (1=			2,584,169 76
• • • • • • • • • • • • • • • • • • • •	1	O MIM MM	CONTRACTOR AND A CONTRACT	••••	2,788,746 78
31	and the second s	and the formula of the second s	A CONTRACTOR OF A CONTRACTOR O		2,880,450 40 2,439,941 42
	A REPORT OF		43,611 55	250,643 67	2,820,555 45
4,476 2,647	96	18,079 29		271,399 69	3,005,920 71
		18,523 17	44,502 97		
25,000		4,447 79	The second s		
4,000	00		29,185 51		3,603,262 14
850	00	17,486 76	39,019 83		3,538,405.08
		17,726 97	41,159 41		3,423,154 99
····		14,299 80	42,518 25		4,138,589 09
	•••	12,910 45	45,437 09	160,006 21	4,662,921 57
2,234,291	67	233,761 76	666,000 69	1,432,519 06	74,744,652 68

.

# STATEMENT of Expenditure by the Treasurer of the Province

Years.	Civil Government.	Legislation.	Administration of Justice.	Education.	Public Institutions Mainten- ance.
	\$ c.	\$ c.	\$ c.	\$ c.	\$ c.
$\begin{array}{c} 1867 \\ 1868 \\ 1869 \\ 1870 \\ 1870 \\ 1871 \\ 1872 \\ 1873 \\ 1873 \\ 1873 \\ 1874 \\ 1875 \\ 1875 \\ 1876 \\ 1877 \\ 1878 \\ 1878 \\ 1878 \\ 1879 \\ 1880 \\ 1881 \\ 1882 \\ 1883 \\ 1884 \\ 1883 \\ 1884 \\ 1885 \\ 1885 \\ 1886 \\ 1887 \\ 1888 \\ 1888 \\ 1889 \\ 1890 \\ 1891 \\ 1892 \\ \ldots \end{array}$	$\begin{array}{c} 18,219 \ 47\\ 90,959 \ 62\\ 81,897 \ 03\\ 104,909 \ 35\\ 104,909 \ 35\\ 114,613 \ 99\\ 142,218 \ 85\\ 156,646 \ 82\\ 159,180 \ 49\\ 155,526 \ 16\\ 155,365 \ 59\\ 159,996 \ 43\\ 158,721 \ 64\\ 154,276 \ 84\\ 173,732 \ 67\\ 174,803 \ 12\\ 190,739 \ 55\\ 202,898 \ 00\\ 179,825 \ 23\\ 184,254 \ 70\\ 183,049 \ 56\\ 189,289 \ 57\\ 200,685 \ 25\\ 211,761 \ 68\\ 219,563 \ 77\\ 221,126 \ 28\\ 235,760 \ 61\\ \end{array}$	85,949 18 82,941 22 37,487 87 94,177 28 99,559 42 120,400 68 176,289 79 66,263 43 106,940 56 122,321 21 126,463 03 114,072 98 111,585 44 178,954 85 165,016 04 133,366 83 141,440 28 125,762 04 115,612 22 123,002 46 127,030 77 119,938 69 121,475 97 123,601 03	$\begin{array}{cccccccccccccccccccccccccccccccccccc$	$\begin{array}{cccccccccccccccccccccccccccccccccccc$	$\begin{array}{cccccccccccccccccccccccccccccccccccc$
Totals	4,220,022 27	2,967,189 98	7,002,523 16	12,647,713 54	12,121,393 06

а.

of Ontario from July 1st, 1867, to December 31st, 1892.

'n	and Arts.	Hospitals and Charities.	pairs and Maintenance, Public Buildings.	Public Buildings.	iks.
gratic	griculture and	tals a	rs and lic B	Buil	Mo
Immigration.	Agric	Hospi	Repairs and Public Bu	Public	Public Works.
\$_ c.	\$ c.	\$ c.	\$ c.	\$ c.	\$ c.
	4,000 00				
17,595 00	69,634 00 71,151 41	44,000 00	••••••••••••	238,865 50	
32,087 $6529,712$ $56$	68,072 20 76,277 90	40,260 00		282,908 52 296,076 98	134,543 47
57,750 49 159,178 55	$81,612 10 \\ 82,817 93$	$42,100 \ 00 \\ 43,020 \ 00$		206,071 83 472,859 50	
134,640 66 94,060 53	86,438 24 94,444 83	43,020 00		291,558 14 125,059 05	117,880 14
45,201 10	97,348 42	65,495 07		265,743 47	33,205 35
46,265 34 31,975 09	97,234 55 97,028 62	64,151 $4870,673 19$		280,020 66 384,919 18	
39,650 12	105,900 80	73,720 44		140,190 90	26,867 27
52,982 19 34,826 37	$\begin{array}{c} 107,282 \ 72 \\ 106,936 \ 01 \end{array}$	72,832 63		$141,361 12 \\ 144,552 28$	
30,414 67	131,182 53	78,095 79		129,226 17	
47,764 41	139,725 95	80,600 53		129,859 08	41,062 43
43,369 92 19,088 11	$\begin{array}{cccccccccccccccccccccccccccccccccccc$		$\begin{array}{c} 70,149 \ 91 \\ 62,601 \ 54 \end{array}$	235,517 24 155,720 29	27,717 40 38,690 80
16,837 40	125,712 06	103,416 19	57,650 91	227,893 19	51,763 07
$\begin{array}{c ccccccccccccccccccccccccccccccccccc$	130,567 14 139,054 46	106,230 62 113,686 14	$\begin{array}{cccccccccccccccccccccccccccccccccccc$	234,782 69 291,423 56	40,990 23 42,870 71
6,849 90	138,787 58	120,402 48	64,732 60	518,407 39	23,071 66
5,585 98	127,906 21	126,037 38	63,600 83	453,188 51	34,715 38
6,628 94	149,535 42	$\begin{cases} 134,992 & 89 \\ *32,750 & 00 \end{cases}$	59,667 39	412,243 77	35,126 67
8,334 86	167,282 14	151,574 67	61,133 92	393,969 14	21,824 85
980,548 17	2,850,872 31	2,009,648 52	572,016 79	6,578,264 45	1,111,946 56

\*Houses of Refuge.

	Colonization Roads.	Charges on Crown Lands.	Refunds.	Statute Consolidation.	Miscellaneous.
	\$ c.	\$ c.	\$ c.	\$ c.	\$ e.
$\begin{array}{c} 1867 \\ 1868 \\ 1869 \\ 1870 \\ 1870 \\ 1871 \\ 1872 \\ 1873 \\ 1873 \\ 1873 \\ 1874 \\ 1875 \\ 1876 \\ 1876 \\ 1877 \\ 1878 \\ 1878 \\ 1878 \\ 1880 \\ 1881 \\ 1882 \\ 1881 \\ 1882 \\ 1883 \\ 1884 \\ 1885 \\ 1885 \\ 1886 \\ 1887 \\ 1887 \\ 1888 \\ 1889 \\ 1890 \\ 1891 \\ 1891 \\ 1892 \\ \end{array}$	$\begin{array}{c} 36,901 \ 15\\ 35,589 \ 94\\ 50,000 \ 30\\ 55,409 \ 04\\ 75,799 \ 19\\ 145,950 \ 00\\ 90,762 \ 43\\ 103,511 \ 89\\ 85,931 \ 43\\ 77,300 \ 00\\ 85,612 \ 48\\ 114,564 \ 13\\ 96,839 \ 99\\ 97,289 \ 80\\ \end{array}$	$\begin{array}{cccccccccccccccccccccccccccccccccccc$	$\begin{array}{ c c c c c c c c c c c c c c c c c c c$	$\begin{array}{c ccccccccccccccccccccccccccccccccccc$	31,045 20 27,261 78 21,563 08 37,813 42 26,029 61 16,859 54 17,338 20 86,418 38 74,270 39 81,937 75 78,901 33 124,539 93 91,293 19 43,820 24 66,806 61 103,717 15 84,754 05 97,980 53 86,326 92 148,802 97 80,838 65 69,013 63 151,983 39 87,916 07

STATEMENT of Expenditure

## 44

by the Treasurer.—Continued.

Aid to Railways.	Annuities.	Drainage Debentures-Muni- cipal and Tile.	Drainage Works.	New Parliament Buildings.	Widows' Pensions.
• \$ c.	\$ c.	\$ c.	\$ c.	\$ c.	\$ c.
· · · · · · · · · · · · · · · · · · ·		· · · · · · · · · · · · · · · · · · ·			
		•••••			and a second s
372,786 00			a second s	the second care and we are the	
426,642 00 113,812 90	· · · · · · · · · · · · · · · · · · ·				
417,334 00		01 792 90	55,660 03		
372,306 65		24,809 95	53,443 78		
343,61374 232,52905		49,243 25 34,496 45	$11,425 96 \\ 590 40$	the state of the second s	• • • • • • • • • • • •
479.064 02		86,602 39			THE REPORT OF MADE AND ADDRESS
182,032 48		51,279 30		4,150 07	
205,528 37 254,445 82		41,926 $4837,519$ $47$	• • • • • • • • • • • • • • •		2,347 14
258,001 62		01 004 00		all the second se	3,645 88
253,783 41	6,700 00	71,998 04	1,600 00		0 001 01
250,808 01 247,982 14	20,400 00 33 550 00	40,223 78	•••••	A CALL AND AND A CALL	
- 247,982 14	$33,550 00 \\ 45,950 00$	$\begin{array}{ c c c c c c c c c c c c c c c c c c c$		$\begin{array}{c ccccccccccccccccccccccccccccccccccc$	
247,982 14	52,200 00	58,784 92		159,203 23	11,041 15
247,982 14	52,200 00	26,627 88		143,167 35	1,764 07
248,68174 252,17974	$52,200 \ 00$ $59,200 \ 00$	85,654 56 62,887 83		$\begin{array}{ c c c c c c c c c c c c c c c c c c c$	
158,189 58	70,200 00	43,593 64	•••••	000 010 17	••••••
5,813,667 69	392,600 00	994,959 80	122,720 17	1,156,734 99	22,083 08

### STATEMENT of Expenditure by the Treasurer.—Continued.

Years.	Municipal Loan Fund Dis- tribution.		Common School Fund on account Quebec's share.	Land Improvement Fund- Held by the Dominion- Paid with interest to the Municipalities.	University of Toronto.	Totals.
	\$	с.	\$ c.	\$ c.	\$ c.	\$ c.
1867						56,669 97 1,179,269 17
						1,445,751 73
1870					[	1,578,976 65
1871		• •				1,816,784 11
1872	in the second second second		porte a construction of the second	• • • • • • • • • • • • • • •	and a second	2,217,555 07
1873		10000				2,940,803 45
1874		10 C A A A A A				
1875	986,243					3,604,524 42
1876		<b>G</b> ()			The second se	3,139,505 66

1011	011,111 01				0,110,111 10
1878	108,171 15				2,902,388 37
1879	65,765 76	the second se	the second second second second second second		2,941,714 27
1880	22,061 41		the part of the second s		2,518,186 80
1881	8,182 22	25 000 00			2,579,802 28
1882	57,458 73				2,918,826 95
		The second se			
1883	9,071 70				2,887,037 73
1884				and a second a second	3,207,889 67
1885	154 48	35,000 00			3,040,139 07
1886	377 51	· · · · · · · · · ·			3,181,449 69
1887	177 12				3,454,372 43
1888			27 EL 1251		3,545,234 85
1889					3,653,356 37
					3,896,324 38
1890		and the second second second second	I - I - I - I - I - I - I - I - I - I -		
1891	and a second of the second of the second				
1892			2,049 74	60,000 00	4,068,257 39
	and the second se			1. 1. 1. 1. 1. 1. 1. 1. 1. 1. 1. 1. 1. 1	
A CONTRACTOR OF	2-2-3				
Totals	3,388,777 47	250,000 00	264,005 61	160,000 00	73,923,101 90
	0,000,111 11	-90,000 00	201,000 01	200,000 00	10,020,101 00
				8	

Total Receipts, 1867-1892, as per Statement ..... \$74,744,652 68

Amount added to cost price of stationery supplied to the Queen's Printer, see Auditor's Report, Public Accounts, 1889, Fol. V..... 23,642 07

\$74,768,294 75

\$73,923,101 90
63,787 89
550,000 00
200,000 00
31,404 96 \$74,768,294 75

### Notes :

Education Office, Salaries and Expenses transferred from Education to Civil Government.	1879
School of Science, Salaries and Expenses transferred from Public Institutions Maintenance to Education	1884
Mechanics' Institutes, etc., transferred from Agriculture to Education	1886
Expenses of Election transferred from Legislation to Mis- cellaneous	1875
Agricultural College and Farm transferred from Public Insti- tutions Maintenance to Agriculture	1884
Repairs, etc., Public Buildings under Departmental Expenses	1867-83
Consolidation of Statutes under Miscellaneous	1874-85
Drainage Works transferred from Miscellaneous to Public Works	1869
Commissioner of Agriculture appointed	1888
Bureau of Industries' officials transferred from Agriculture to Civil Government regular staff Department Agri- culture	1889
Mining Bureau under Crown Lands Expenditure	1891
do transferred to Civil Government	1892
Widows' Pensions transferred to Refunds-Municipalities Fund	1890

STATEMENT shewing amounts payable annually for Certificates, issued by the Treasurer of the Province of Ontario, for "Aid to Railways" and "Annuities."

Year.	Railway Aid Certificates.	Annuities.	Year.	Railway Aid Certificates.	Annuities.
	\$ c.	\$ c.		\$ c.	\$ c.
	Ψ 0.	¢ 0.	Forward		
1893	145,416 44	74,200 00	1913	13,992 00	and the second second
1894	145,416 44	74,200 00	1914	13,992 00	
1895	145,416 44	74,200 00	1915	13,992 00	
1896	140,408 24	74,200 00	1916	13,992 00	
1897	119,856 38	74,200 00	1917	$13,992 \ 00 \\ 13,992 \ 00$	
1898	91,343 38 76,910 99	74,200 00	1918 1919	13,992 00 13,992 00	
1899	70,837 98	74 200 00	1920	13,992 00	
1901	39,032 57		1921	13,992 00	
1902	20 001 00		1922	13,992 00	
1903	4 4 40 - 00		1923	13,992 00	
1904	13,992 00		1924	13,992 00	
1905	13,992 00		1925	13,992 00	
1906	13,992 00	74,200 00	1926	13,992 00	
1907	13,992 00		1927	$13,992 \ 00 \\ 13,992 \ 00$	28,250 00 22,000 00
1908	$13,992 \ 00 \\ 13,992 \ 00$		$1928 \dots \dots 1929 \dots \dots \dots$	13,992 00	
1909 1910	13,992 00		1930	13,292 40	
1911	10 000 00		1931	9,794 40	
1912	13,992 00	74,200 00	1932	2,798 40	
Forward	1,137,849 12	1,484,000 00	Totals	1,401,598 32	2,575,400 0

Note-Present value of Railway Certificates-(interest 2<sup>1</sup>/<sub>8</sub> per cent halfyearly) - - - - - - - - - \$998,781 47

Present value of annuities—(interest  $2\frac{1}{8}$  per cent. half-yearly) - 1,337,323 93

C. H. SPROULE, Provincial Auditor.

PROVINCIAL AUDITOR'S OFFICE, TORONTO, February 16th, 1893.

